## Quick Shoe W50 Plate

 W50 Plate Package contents :

W50 Plate Body

1/4-20UNC Cap Screw (L12.5)

M6 Washer

Allen Wrench 3/16 inch

This user manual

Quick Shoe W50 Clamp

Quick Shoe W27 Clamp Quick Shoe Main Base

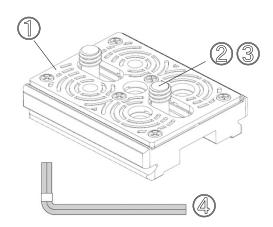
Compatible products: INON X-2 series housing

Other brands' housings \* \*\* [Housing]

Compatible products: Grip Base D5

Quick Shoe Main Base

Other brands' arm base \* \*\*



- Two 1/4 inch screw holes with center-to-center distance of 20 30 mm/0.8 1.2 inch are required to install this product. Another Quick Shoe W95 Plate is optionally available to support a base tray/housing having two 1/4 inch screw holes with center-to-center distance of 20 – 80 mm/0.8 – 3.1 inch.
- INON INC. has not confirmed compatibility with specific product(s) from other manufactures. Before using, be sure to check if the product from other manufacture is attachable and does not interfere with other combined product(s).

Compatible products:

Compatible products:

[Quick Shoe]

[Arm Base]

Direct Base III

[Arm System] Multi Direct Base IIa, Multi Direct Base II Long

Multi Direct Base II WB, Z Adapter II, Direct Base YS RT

Shoe Base Adapter D4 combined with Shoe Base 1/4-20UNC or Shoe Base M6

×1

① ×1

(4) ×1

×1

2 ×2

(3) ×2

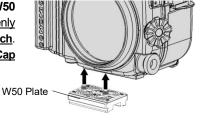
Shoe Base Adapter D4 combined with Shoe Base BALL or Shoe Base II

Installation: Place the W50 Plate on to a combined product so that slotted holes of the W50

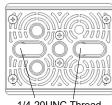
> Plate match with tripod screw holes of the combined product and partially/evenly tighten pre-installed 1/4-20UNC Cap Screws by supplied Allen Wrench 3/16 inch.

> Check/adjust W50 Plate position and completely tighten the 1/4-20UNC Cap

Screws.

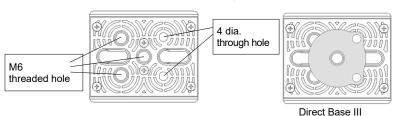


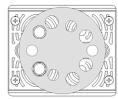
Slotted holes' ends have 1/4-20UNC thread as per the right illustration to use when removing pre-installed 1/4-20UNC Cap Screw.



1/4-20UNC Thread

Installing: **Arm System**  Top panel of the W50 Plate is equipped with two each of M6 treaded holes and 4 dia. through holes to attach variety of adapters.





Multi Direct Base

INON INC.

2-18-9, Dai, Kamakura, Kanagawa 247-0061 JAPAN E-mail <u>support@inon.co.jp</u>, Fax +81(0)467-48-2178 URL http://www.inon.jp/ As of September 2020